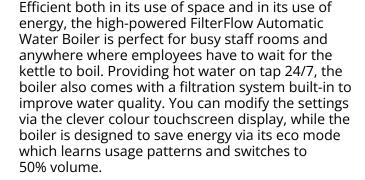


LINCAT FILTERFLOW COUNTER-TOP AUTOMATIC FILL WATER BOILER - W 250 MM - 3.0 KW

MODEL: EB3FX







PRODUCT OPTIONS AND ACCESSORIES

- DP10 DESCALER POWDER
- BR55 EB3FX AND EB4FX WALL BRACKET
- FC04 EBFX WATER FILTER FROM 2015
- EBHF01 Lincat EB Hands Free Tap Adaptor

PRODUCT FEATURES

- Narrow 250mm footprint saves valuable counter space without compromising capacity or performance
- Built-in water filtration system improves water quality and reduces scale build-up. High volume, easy change FilterFlow cartridge
- Easily operated from a large, colour touchscreen display. Menu navigation is quick and easy with the temperature and timer simple to adjust
- Eco setting reduces the volume of boiling water by 50% for quieter periods. The intelligent predictive eco setting learns usage patterns and switches between eco mode and standard mode to deliver the required hot water output in the most economical way
- 7-day timer allows the boiler to be programmed to switch off overnight or at weekends to conserve energy
- Enhanced diagnostics identify possible causes. The on screen diagnostic information will enable the engineer to identify the parts needed and repair your water boiler at first visit







LINCAT FILTERFLOW COUNTER-TOP AUTOMATIC FILL WATER **BOILER - W 250 MM - 3.0 KW**

MODEL: EB3FX

WEIGHTS & DIMENSIONS	
Width	250 mil
Depth	525 mil
Height	596 mil
Weight	13.4 kg

SHIPPING DETAILS	
Ship Width	69.5 cm
Ship Depth	36.6 cm
Ship Height	53 cm
Ship Weight	14.74 kg
Number of Shipment Parcels	1
Shipping Origin Zip Code	LN6 3QZ, UNITED KINGDOM
Quick Ship Product	No
Returnable Item	No

PRODUCT CERTIFICATIONS



ENERGY SPECS			
Primary Energy Source Type	Electricity	Number of Electrical Conductor Wires	1
Electrical Amps	13	Electrical Connection Type	Cord and Plug
Electrical Voltage	230 volts	Electrical Plug Type	UK 3-Pin Plug
Electrical Watts	3000	Number of Electrical Plugs	1
Electrical Phase	Single	Dedicated Circuit Required	No
Kilowatts	3 kW	Energy Saving	Yes

ADDITIONAL SPECIFICATIONS			
Capacity Volume	15	Internal Filter	Yes
Control Type	Electronic	Number of Dispensing Sides	Single Sided
Dispense Actuation Method	Lever	Rapid Draw Off Hot	11
Drip Pan	Yes	Rapid Draw Off Hot Cups	55 C
Hourly Hot Water Output	31 l	Temperature Maximum	98 °C
Hourly Number of Hot Cups	155	Temperature Minimum	70 °C

BIDDING SPECIFICATIONS

Bidding Specifications Not Available.

Lincat reserves the right to modify specifications or discontinue models without incurring obligation. Dimensions nominal.

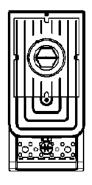
Document Auto-Generated January 23, 2024

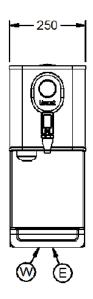


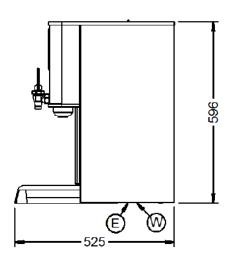


MODEL: EB3FX

TECHNICAL DRAWING







Lincat reserves the right to modify specifications or discontinue models without incurring obligation. Dimensions nominal.

Document Auto-Generated January 23, 2024

